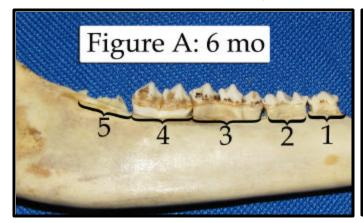
Aging Deer Jawbones

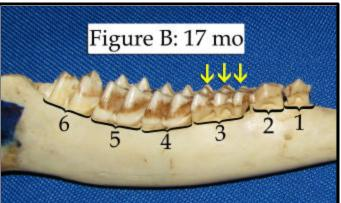
When aging a deer, only examine the lower jaw bone. Be sure to keep in mind:

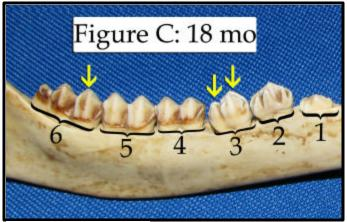
- a **cusp** is a point or projection on the chewing surface of a tooth
- the 1st three teeth are premolars.
- the last three teeth are molars.
- **Dentine**= brown "stripe" on top of teeth
- 1. Four to five teeth present (premolars and molars); Figure A
 - a. **Fawn** (6 months or less)
- 2. Six teeth present
 - a. 3rd tooth tricusp; *Figure B*
 - i. 1.5yr old (17mo)
 - b. 3rd tooth bicusp
 - i. 3rd tooth (bicusp premolar) has no wear or dentine evident and 6th tooth (molar) has no wear or dentine evident and may not be fully erupted; *Figure C*

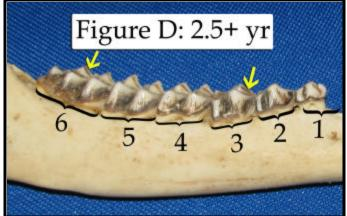
1. 1.5yr old (18 mo)

- ii. 3rd tooth (bicusp premolar) exhibits signs of wear and dentine "stripe" is evident and 6th tooth is worn with dentine "stripe" evident; *Figure D*
 - 1. 2.5+yr old











Martin O'Malley, Governor; John R. Griffin, Secretary http://www.dnr.state.md.us

